

City Council Meeting

December 16, 2008



Follow Up Items

- Early Retirement Program
- Revenue forum
- Parking district revenues
- Process for eliminating CVRC and RAC
- Park Shelter Fees
- Employee Focus Group Suggestions



Process & Schedule

- √ Labor and employee briefings
- ✓ Employee focus group
- √ Employee suggestions and involvement
- ✓ November 17 Workshop
 - Budget overview and balancing options
- ✓ Community and labor briefings
- ✓ December 4 Workshop
 - City Manager's Proposed Budget Reduction Plan
- ✓ December 9 Council Meeting



Process & Schedule

- December 16 Council Meeting
- January 6 Council Meeting, January 8 Council Workshop - Council approval of Budget Reduction Plan
- January 12 Issue Advance Layoff Notices to Employees affected by Budget Reduction Plan
- March 27 layoff notice issued to affected employees
- April 10 implement employee layoffs in order to close current year deficit



	F	Y 08-09	FY U9-1		
Projected Revenues	\$	137.31	\$	134.25	
Projected Expenditures	\$	141.25	\$	154.22	
Projected Deficit	\$	(3.94)	\$	(19.97)	

Council Supported Budget ChüxVista Cuts

Description	Estimated Savings
Eliminate Coastal & Environmental Policy Consultant	\$118,000
Department consolidations	\$300,000
Eliminate January 2010 cost of living adjustments for Management	\$390,000
Total estimated savings	\$808,000



Recreation Department



Recreation

- Loma Verde Solar Hot Water Project
 - 79 new solar panels
 - 82 degrees (pool temp setting)
 - 11,061 therms (annual savings)
 - \$10,600 (annual savings)
 - 14% reduction in total therm consumption/cost
- Replaced new high efficiency boilers reduced energy costs by \$23,000
- Parkway Pool savings estimated at \$18,500



Public Works Department



Public Works

- LED's (Traffic Signals)
 - Only 24 are non-LED out of approx. 3,700 4,000 signal indicators (citywide)
 - Will be replaced with LED's as they burn out
- Flyer for Nature Center (Trash Bill)
 - Next billing cycle in March



Police Department

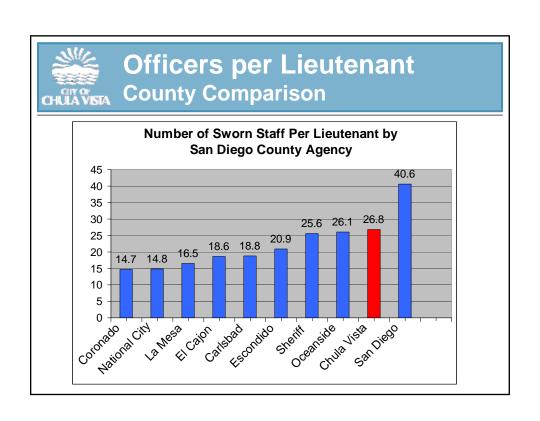


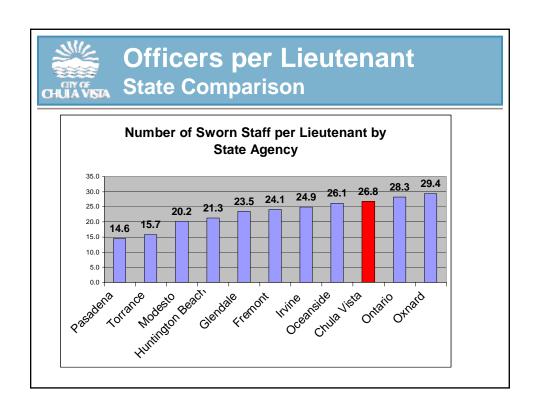
Comparison Agencies County Comparison

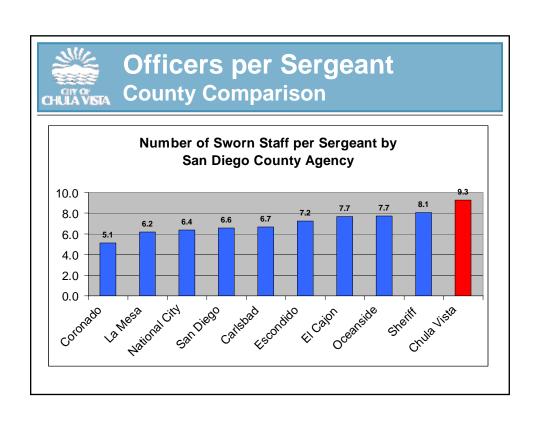
A O ENOY	DODUM ATION	OWORN	Sworn Per		Violent Crime	
AGENCY	POPULATION	SWORN	Thousand	Citizen	Rate	Rate Total
Chula Vista	231,305	244	1.05	\$ 210.96	4.04	36.01
Carlsbad	103,811	115	1.11	\$ 250.41	3.14	27.30
Sheriff	870,112	966	1.11	\$ 328.39	3.82	22.72
Escondido	143,389	170	1.19	\$ 246.44	4.63	35.17
Oceanside	178,806	212	1.19	\$ 277.53	5.15	31.12
La Mesa	56,666	68	1.20	\$ 228.48	4.18	43.89
El Cajon	97,934	132	1.35	\$ 282.28	5.08	45.71
National City	61,194	92	1.50	\$ 266.17	6.94	42.43
San Diego	1,336,865	2,128	1.59	\$ 293.91	4.81	38.35
Coronado	23,101	44	1.90	\$ 363.41	1.13	24.48
Averages		1.32	\$ 274.80	4.41	34.72	



				Violent	
			Sworn Per	Crime	Part 1 Crime
AGENCY	POPULATION	SWORN	Thousand	Rate	Rate Total
Fremont	213,512	196	0.92	3.01	27.07
Irvine	209,806	203	0.97	0.71	16.20
Chula Vista	231,305	244	1.05	4.04	36.01
Huntington Beach	201,993	237	1.17	1.93	21.84
Oceanside	178,806	212	1.19	5.15	30.75
Oxnard	194,905	238	1.22	4.53	26.27
Modesto	209,936	267	1.27	7.16	64.40
Glendale	207,157	264	1.27	1.87	19.51
Ontario	173,690	230	1.32	4.87	38.60
Torrance	148,965	241	1.62	2.40	23.70
Pasadena	148,126	268	1.81	5.11	34.08
_		1.26	3.67	27.62	










Fire Department



Fire Department CHULAVISTA Daily Staffing Levels

DAILY STAFFING CONFIGURATION DEPLOYED:

RESOURCES	STAFFING
8 ENGINE COMPANIES	24
2 TRUCK COMPANIES	8
1 URBAN SEARCH AND RESCUE (USAR)	4
BATTALIONS	2
TOTAL DAILY STAFFING:	38





Potential Revenue CHUTAVISTA Sources

- Sales Tax
- Utility Users Tax
- Transient Occupancy Tax
- Franchise Fees
- Storm Water Fee
- Master Fee Schedule
- Development Fees

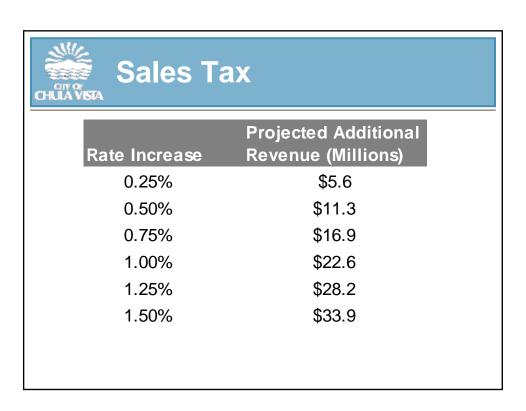
Local Sales Tax Rate

State	6.00%
State Fiscal Recovery Fund	0.25%
*City/Local Government	0.75%
Local Transportation Fund	0.25%
Local TransNet Funding	0.50%
TOTAL CHILLA VISTA TAX RATE	7 75%

^{*}The remaining 0.25% is allocated to Local Govt. by the County.



- FY 2010 projected revenue
 - City share 1% totals \$26.4 million
 - Projection represents a 2% reduction from fiscal year 2009
- Maximum increase: 1.5%
 - Rate after 1.5% increase: 9.25%

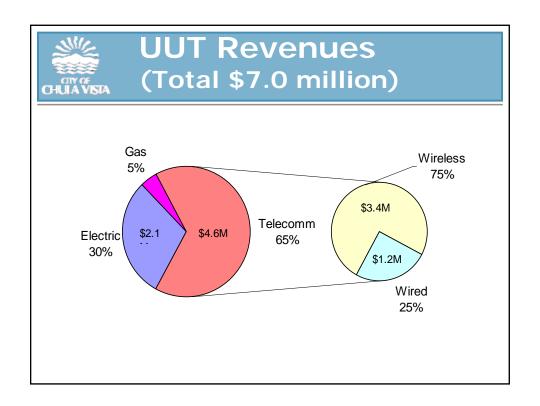




Calendar Year 2009

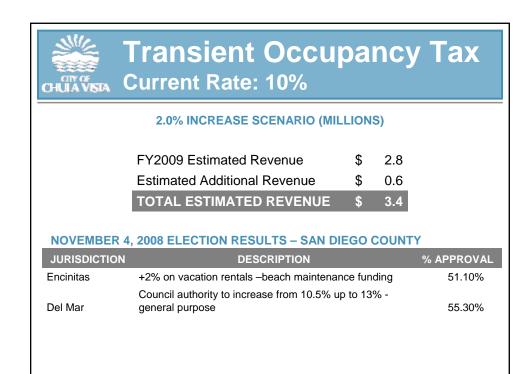
- Mail Ballot Election:
 - Possible Dates: May 5 or August 25
 - Cost Estimate: \$255,000 to \$275,000
 - Election must be called by <u>January 27</u> for May 5
- Special Election
 - Possible Dates: June 2 or November 3
 - Cost Estimate: \$600,000 to \$700,000
 - Election must be called by <u>February 24</u> for a June 2 election and by July 28 for a November 3 election
 - Cost for June 2 could decrease if State adds more measures to Special Election

Sales Tax CHURAVISIA San Diego County Increased Rates											
JURISDICTION	RATE (%)	EFFECTIVE DATE	DURATION	GENERAL / SPECIAL PURPOSE	% APPROVAL						
El Cajon	0.50%	04/01/2005	10 Years	Special Purpose	68.92%						
National City	1.00%	10/01/2006	10 Years	General	59.01%						
Vista	0.50%	04/01/2007	30 Years	General	53.97%						
NOVEMBER 4,	2008 ELEC	ΓΙΟΝ									
El Cajon	0.50%	04/01/2009	20 Years	General	51.10%						
La Mesa	0.75%	04/01/2009	20 Years	General	55.30%						



Threats to UUT CHUIAVISTA (Telecommunications)

- Ordinance is outdated as it applies to telecommunications creating technological loopholes (i.e. wireless communications)
- References to Federal Excise Tax Laws which have recently been repealed.
- Modernize the definitions of telecommunications and make it technology neutral.
- Seeking adoption of "Model" language used by other Cities who have recently updated their ordinance.
- Pending litigation in other jurisdictions challenging the application of utility users tax.

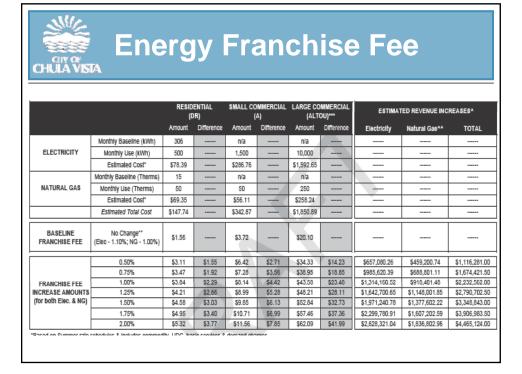


Transient Occupancy Tax CHUTAVISTA Local Rates											
CHULA VISTA	Local	Maics									
JURISDICTION	RATE (%)	GENERAL / DEDICATED	FY06 REVENUES	FY07 REVENUES							
San Diego - City	10.50%	6.5% General + 4% Dedicated	\$135,891,366	\$150,417,640							
Carlsbad	10.00%	General	\$ 11,510,097	\$ 10,504,353							
Coronado	8.00%	General	\$ 8,624,351	\$ 8,910,953							
San Diego - County	8.00%	General	\$ 3,180,427	\$ 3,387,032							
Chula Vista	10.00%	General	\$ 2,336,204	\$ 2,551,570							
Oceanside	10.00%	General	\$ 2,185,114	\$ 2,351,759							
Del Mar	10.50%	General	\$ 1,564,617	\$ 1,679,854							
Escondido	10.00%	General	\$ 1,221,365	\$ 1,318,644							
El Cajon	10.00%	General	\$ 1,098,769	\$ 1,105,546							
Encinitas	10.00%	8% General + 2% Dedicated	\$ 1,100,000	\$ 1,102,623							
Solana Beach	12.00%	10% General + 2% Dedicated	\$ 919,638	\$ 987,246							
La Mesa	10.00%	General	\$ 872,341	\$ 914,629							
National City	10.00%	General	\$ 829,869	\$ 837,944							
Vista	10.00%	General	\$ 404,545	\$ 400,670							
San Marcos	10.00%	General	\$ 327,632	\$ 363,885							
Imperial Beach	10.00%	General	\$ 240,000	\$ 292,411							
Poway	10.00%	General	\$ 190,097	\$ 202,767							
Santee	6.00%	General	\$ 118,669	\$ 128,811							
Lemon Grove	6.00%	General	\$ 31,810	\$ 31.525							



Energy Franchise Fees

- Estimated Annual Revenue Increases:
 - Increase rate by 1/2% to 2%
 - Approximately \$1,100,000 to \$4,500,000
- Ratepayer Monthly Impacts Per Customer Class:
 - Residential \$1.55 to \$3.77
 - Commercial \$2.71 to \$7.85
 - Large Commercial \$14.23 to \$41.99
- Implementation Timeline
 - 4 to 6 Months for Proposition 218 Review & Billing Process





	Electric Fee	Natural Gas Fee
Jurisdiction	as % of Revenue	as % of Revenue
Carlsbad	1.00%	1.00%
Chula Vista	1.10%	2.00%
Coronado	1.00%	1.00%
Del Mar	1.00%	1.00%
El Cajon	1.00%	1.00%
Encinitas	1.00%	1.15%
Escondido	1.00%	1.05%
Imperial Beach	1.00%	1.00%
La Mesa	1.00%	1.05%
Lemon Grove	1.00%	1.25%
National City	1.00%	1.08%
Oceanside	0.81%	2.00%
Poway	1.00%	1.43%
San Diego City	6.87%	3.02%
San Marcos	1.00%	1.06%
Santee	1.00%	1.30%
Solano Beach	1.00%	1.00%
Vista	1.00%	1.08%
County of San Diego	1.00%	1.12%
AVERAGE FRANCHISE FEE	1.30%	1.31%

Recycling and CHUTAVISTA Trash Franchise Fees

- Estimated Revenue Increases:
 - Increase rate by 2% to 6%
 - Approximately \$380,000 to \$1,140,000
- Ratepayer Impacts Per Customer Class
 - Sm.; \$1.18 to \$2.51, Lrg.; \$8.50 to \$35.87, andRoll-off; \$12.92 to \$18.09, Comp.; \$19.99-\$27.99
- Implementation Timeline
 - 3 to 6 Months for Prop 218 Review & Billing Process

Recycling and Trash Franchise Fees

City of Chula Vista - DRAFT Solid Waste	of Chula Vista - DRAFT Solid Waste Franchise Fee Increase Analysis							
	Curre	nt Revenue	F	rojected	F	Projected	I	Projected
Franchise Fee	8% plu	ıs 2% *	10	% plus 2%	12	% plus 2%	14	1% plus 2%
Franchise Fee Revenue	\$	1,917,185	\$	2,300,622	\$	2,684,059	\$	3,067,497
Additional Revenue			\$	383,437	\$	766,874	\$	1,150,312

Impacts on Individual Rates	Base Rate	Curre	ent Franchise Fee	Fra	anchise Fee		Fra	anchise Fee		Franchise Fee
Residential Rates			8%		10%	Π		12%	П	14%
32- gallon cart	\$ 11.77	\$	1.02	\$	1.18	T	\$	1.41	T	\$ 1.65
64- gallon cart	\$ 15.24	\$	1.33	\$	1.52	1	\$	1.83	1	\$ 2.13
96-gallon cart	\$ 17.93	\$	1.56	\$	1.79	I	\$	2.15	I	\$ 2.51
Commercial Rates						t		-	H	·
3 yard bin 1wk	\$ 85.04	\$	7.39	\$	8.50	I	\$	10.20	Π	\$ 11.90
3 yard bin 3wk	\$ 256.25	\$	22.28	\$	25.62	Į	\$	30.75	Į	\$ 35.87
Roll off box Rates						H		-	H	-
Compactor	\$ 199.93	\$	17.39	\$	19.99	T	\$	23.99	T	\$ 27.99
Open top	\$ 129.19	\$	11.23	\$	12.92	1	\$	15.50		\$ 18.09

* Current franchise fee - 8% is collected by AWS and passed through to the City from the rate payers. 2% is paid by AWS directly per contractual argreeme for a total of 10% Franchise Fee. Projected fee increases are calculated on the pass through portion of the fee only.



DRAFT FRANCHISE FEES-WASTE

	Residential - Sir	e Per Month					
City	2008-09 Rates	-09 Rates (-)Minus (-)Minus AB 939 Fee				= 2008-09 Adjusted Rates (City Fees Removed	
Carlsbad	\$13.95	7.5%	2.0%	\$	13.95		
Chula Vista	\$16.57 - 64 gal	8.0%	5.00%	\$	14.42		
Coronado	\$17.67	-	\$1.01	\$	16.66		
County	FF \$3.60	\$1.10 to HHW	\$0.02/ton				
Del Mar	\$18.36	10.0%	-	\$	16.52		
El Cajon	\$19.13	10.0%	-	\$	16.77		
Encinitas	\$18.44 - 95 gal	5.0%	R: \$0.21; C: varies	\$	17.32		
Escondido	\$17.27	\$1.24	21c per mo per res	\$	15.30		
Imperial Beach	\$23.32 - 64 gal	10.0%	-	\$	16.32		
La Mesa	\$17.95	4.0%	R: \$0.62; C: \$4.12	\$	16.53		
Lemon Grove	\$17.71 standard	9.0%	R: \$0.17; C: \$0.60	\$	15.96		
National City	\$16.64	9.0%	Not separately stated	\$	15.14		
Oceanside	\$23.21	5% IND	-				
Poway	14.24, 22.81	10.0%	\$1.20 residential	\$	16.42		
San Diego		\$11-12/ton	\$7/ton				
San Marcos	\$18.83	5.0%	\$0.46	\$	15.46		
Santee	\$18.32	10.8%	\$3,333/month	\$	16.34		
Solana Beach	\$21.43	7.5%	-	\$	17.20		
Vista	\$18.01	5.0%	R: \$0.07/mo; C: \$0.63/mo	\$	17.04		
Adjusted Mean Avg	Mean Average		Adjusted Mean Average	\$	15.14		



Storm Drain Fee

Current Fee

- \$0.70 per SFD per month
- Approximately \$500,000 is collected per year
- General Fund Cost \$2.4 million annually

Proposed Fee

- A fee increase to \$3.00 per SFD per month
- Cover City's cost for the NPDES, Storm Drain Maint. & Street Sweeping Programs
- Proposition 218



Storm Drain Fee

Comparison to other City's NPDES fees (monthly SFD only)

 Imperial Beach 	\$5.36
 Carlsbad 	\$3.46
Poway	\$3.37
 San Marcos 	\$2.10
 Solana Beach 	\$1.82
 San Diego 	\$0.95
 Chula Vista 	\$0.70



Master Fee Schedule

- Review and Update of Master Fee Schedule
- Includes following fees:
 - Business License Fees
 - Library Fees
 - Recreation Fees
 - Animal Control Fees
 - Police Fees
 - Fire Fees
 - Misc Administrative Fees (photocopies, etc.)
 - Development Services Fees



Development Services Fee Study

- Master Fee Schedule:
 - Chapter X Building (2007)
 - Chapter XI Engineering (2004)
 - Chapter XIV Planning (2007)
- Planning & Building, Engineering, Public Works, and Fire Department staff included
- Status
 - Populating budget and staffing models
 - Collecting processing time estimates
 - Anticipate bringing to Council in February 2009

Potential Revenue CHUTAVISTA Sources

- Sales Tax
- Utility Users Tax
- Transient Occupancy Tax
- Franchise Fees
- Storm Water Fee
- Master Fee Schedule
- Development Fees

Community Ideas

- Concessions from Bargaining Groups
- Eliminate car allowances and receive only reimbursement for mileage
- Sales Tax consider 1%
- Keep passport application
- Increase program fees i.e. soccer, business license fee
- Council should forego raises



- Employees should pick up portion of pension plan, Council should do same
- Eliminate car allowance
- Eliminate RAC and CVRC
- Collect debt from RDA
- City should take over ambulance service
- Increase transparency/establish oversight committee



Community Ideas

- Establish fee for STRETCH & DASH; \$12 per month. Give parents opportunity to make voluntary donation.
- Eliminate employee pay increases
- Need long term restructuring
- Increase sales tax for a temporary period of time
- Charge employees for parking, \$30 per month; establish an enterprise fund.
 Graduated scale – more for reserved space.



Community Ideas

- Eliminate jail operation
- Sales tax measure; need to make sure that City does not spend lots of money on marketing plan
- Establish assessment district for public safety
 apply only to residential properties
- Establish assessment district for Eastlake Library
- Assessment districts to be considered as part of a General Election



Council Comments

- Look at underutilized City property for lease opportunities
- Add coffee cart at Civic Center and Public Works
- Put ATM machine in Civic Center lobby
- Provide employees with opportunity to bring forward ideas to generate savings or revenue



- December 16 Council Meeting
- January 6 Council Meeting, January 8 Council Workshop - Council approval of Budget Reduction Plan
- January 12 Issue Advance Layoff Notices to Employees affected by Budget Reduction Plan
- March 27 layoff notice issued to affected employees
- April 10 implement employee layoffs in order to close current year deficit